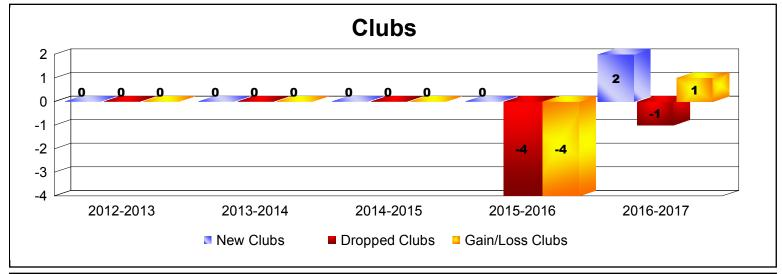
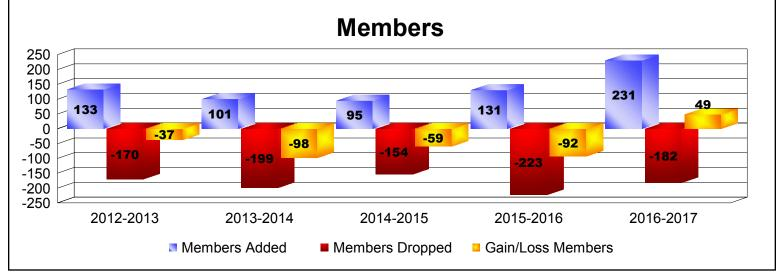
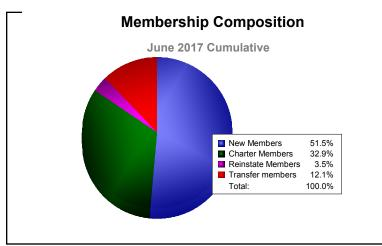
District 31 S

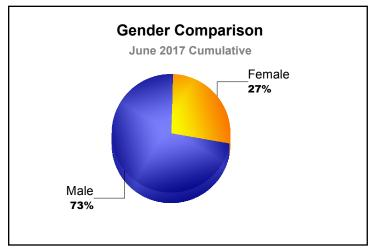
As of June 2017 Cumulative

Year	New Clubs	Dropped Clubs	Gain/ Loss Clubs	New Members	Charter Members	Reinstate Members	Transfer Members	Total Member Added	Total Members Dropped	Gain/ Loss Members
2012-2013	0	0	0	94	5	26	8	133	-170	-37
2013-2014	0	0	0	83	0	11	7	101	-199	-98
2014-2015	0	0	0	85	0	6	4	95	-154	-59
2015-2016	0	-4	-4	119	0	9	3	131	-223	-92
2016-2017	2	-1	1	119	76	8	28	231	-182	49
Average	0	-1	-1	100	16	12	10	138	-186	-47









MBR0065 Page 1 of 1 7/21/2017 12:51:43PM